18-26 AWG: 00-9296

General Information





KYOCERA AVX continues to develop innovative connectors for the industrial electronics market that provide significant benefits over existing, outdated connector solutions. Listening to the design engineering community, there are ongoing applications where they cannot find an off-theshelf solution that will satisfy a high percentage of the projects configuration, performance and cost goals.

The newest addition to KYOCERA AVX's broadening line of Wire-to-Board (WTB) connectors offers a cost effective, single Poke-Home connector solution that will meet the cost and performance targets in demanding, yet user friendly applications. At the heart of the connector is the industry proven dual tine, 3mm high spring force box contact that has been on the market as a standalone horizontal contact only solution.

The new SMT vertical top entry connector allows for 18AWG to 26AWG wires to be simply stripped and inserted into the connector body at 180 degree orientation to the top side of the PCB. This single connector will replace existing 2-Piece WTB solutions where a header is soldered onto the PCB and a secondary crimp-to-wire receptacle assembly is plugged in. Available in 1-6 positions, each connector will accept the entire wire gauge range for either solid or stranded wires at varying current ratings supported by each wire size. Once inserted, wires can easily be removed or replaced by twisting/unscrewing or by using a small blade extraction tool.

APPLICATIONS

- · Industrial/Ruggedized Wire-to-Board applications
- Replace hard soldering of wire to a PCB
- Replace costly 2-Piece header and receptacle products
- Reference Product Specification 201-01-151
- Reference Application Notes 201-01-152

FEATURES AND BENEFITS

- · Dual Beam box contact provides maximum mechanical stability and wire retention
- Tape and reel packaged for automated SMT placement
- Will accept either solid or stranded wire, 18-26AWG, plated or un-plated
- Simple strip and insert for wire loading, with easy twist and pull for wire removal

ELECTRICAL

Voltage Rating: 600 VAC 1 way; 300 VAC 2 - 6 way

Current Rating: See matrix below

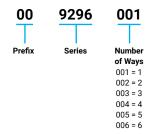
ENVIRONMENTAL


Operating Temperature: -40°C to +125°C

MECHANICAL

- · Contact Material: Copper Alloy
- Contact Plating: Tin over Nickel
- Durability: 5 Cycles

HOW TO ORDER











One Way Only (Special Order) 2 = UL Brown 3 = UL Blue 4 = UL Yellow 5 = UL Red 6 = UL Green

7 = UL Orange

CURRENT RATING

96

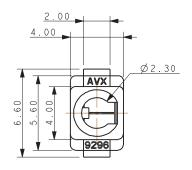
18AWG	20AWG	22AWG	24AWG	26AWG
7A	6A	5A	4A	3A

Certification: UL File #E90723

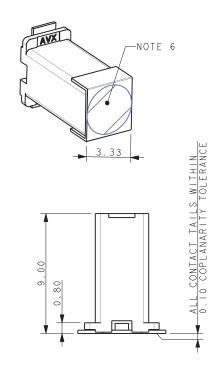
1 Position



9296 TOP MOUNT POKE HOME CONNECTOR 1 WAY





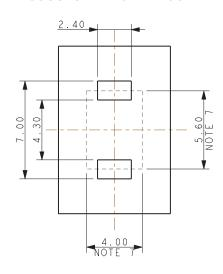




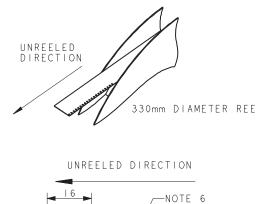
NOTES:

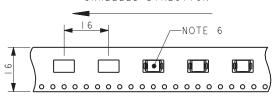
- 1. TOP MOUNT 1 WAY POKE HOME CONNECTOR. FOR FURTHER DETAILS REFER TO PRODUCT SPECIFICATION 201-01-151 AND APPLICATION NOTES 201-01-152.
- 2. SUITABLE FOR WIRES 18AWG TO 26AWG. MAXIMUM INSULATION 2.20MM DIAMETER.
- 3. INSULATOR: NYLON 46, GLASS FILLED, UL94 V-0. COLOR REFER TO PAGE 92.
- 4. CONTACT: TIN PLATE COPPER ALLOY.
- 5. PACKING IN TAPE AND REEL. QTY PER REEL 400, 330MM REEL.
- 6. CAPTON TAPE TO AID PICK AND PLACE, 4MM DIAMETER MAX AVAILABLE.
- 7. CONNECTOR OUTLINE.
- 8. GENERAL TOLERANCE ±0.20.
- 9. UL REFERENCE E90723.

SUGGESTED PCB LAYOUT



PACKING DETAILS





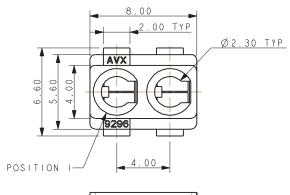
QUANTITY PER REEL 400


2 Position

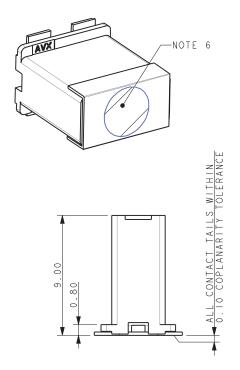


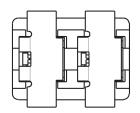
9296 TOP MOUNT POKE HOME CONNECTOR

2 WAY







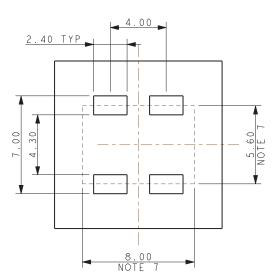


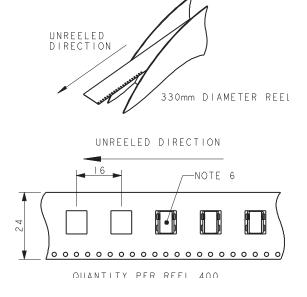
NOTES:

- 1. TOP MOUNT 2 WAY POKE HOME CONNECTOR. FOR FURTHER DETAILS REFER TO PRODUCT SPECIFICATION 201-01-151 AND APPLICATION NOTES 201-01-152.
- 2. SUITABLE FOR WIRES 18AWG TO 26AWG. MAXIMUM INSULATION 2.20MM DIAMETER.
- 3. INSULATOR: NYLON 46, GLASS FILLED, UL94 V-0. COLOR REFER TO PAGE 92.
- 4. CONTACT: TIN PLATE COPPER ALLOY.
- 5. PACKING IN TAPE AND REEL. QTY PER REEL 400, 330MM REEL.
- 6. CAPTON TAPE TO AID PICK AND PLACE, 4MM DIAMETER MAX AVAILABLE.
- 7. CONNECTOR OUTLINE.
- 8. GENERAL TOLERANCE ±0.20.
- 9. UL REFERENCE E90723.

PACKING DETAILS

SUGGESTED PCB LAYOUT



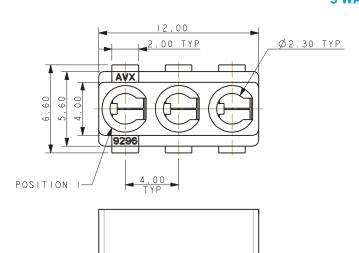


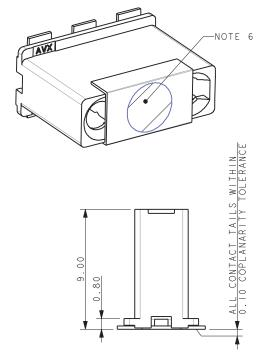
18-26 AWG: 00-9296

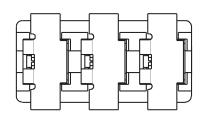
3 Position



9296 TOP MOUNT POKE HOME CONNECTOR 3 WAY



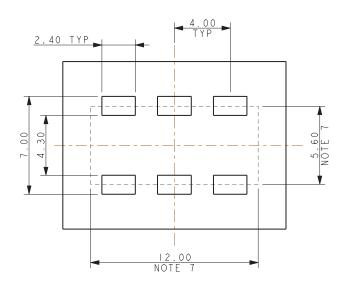




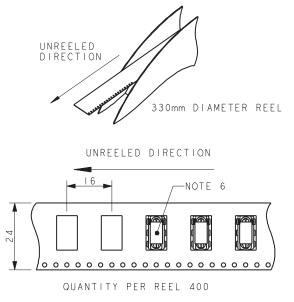
NOTES:

- 1. TOP MOUNT 3 WAY POKE HOME CONNECTOR. FOR FURTHER DETAILS REFER TO PRODUCT SPECIFICATION 201-01-151 AND APPLICATION NOTES 201-01-152.
- SUITABLE FOR WIRES 18AWG TO 26AWG. MAXIMUM INSULATION 2.20MM DIAMETER.
- 3. INSULATOR: NYLON 46, GLASS FILLED, UL94 V-0. COLOR REFER TO PAGE 92.
- 4. CONTACT: TIN PLATE COPPER ALLOY.
- 5. PACKING IN TAPE AND REEL. QTY PER REEL 400, 330MM REEL.
- 6. CAPTON TAPE TO AID PICK AND PLACE, 4MM DIAMETER MAX AVAILABLE.
- CONNECTOR OUTLINE.
- 8. GENERAL TOLERANCE ±0.20.
- 9. UL REFERENCE E90723.

SUGGESTED PCB LAYOUT



PACKING DETAILS

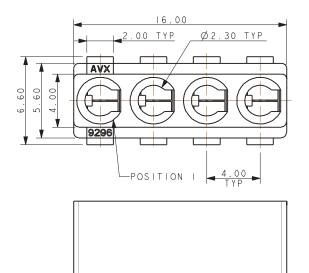


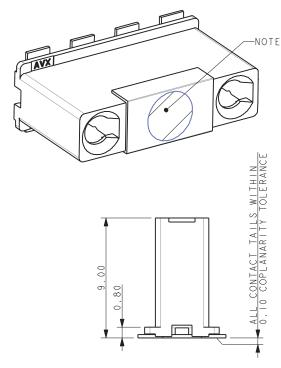
4 Position

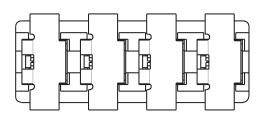


9296 TOP MOUNT POKE HOME CONNECTOR

4 WAY





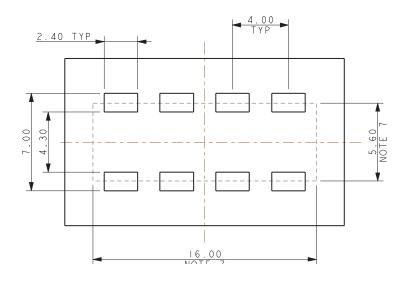


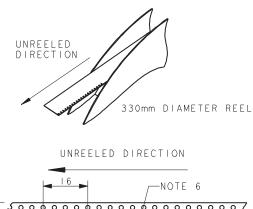
NOTES:

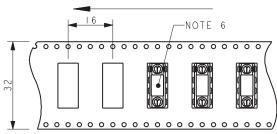
- 1. TOP MOUNT 4 WAY POKE HOME CONNECTOR. FOR FURTHER DETAILS REFER TO PRODUCT SPECIFICATION 201-01-151 AND APPLICATION NOTES 201-01-152.
- SUITABLE FOR WIRES 18AWG TO 26AWG. MAXIMUM INSULATION 2.20MM DIAMETER.
- 3. INSULATOR: NYLON 46, GLASS FILLED, UL94 V-0. COLOR REFER TO PAGE 92.
- 4. CONTACT: TIN PLATE COPPER ALLOY.
- 5. PACKING IN TAPE AND REEL. QTY PER REEL 400, 330MM REEL.
- CAPTON TAPE TO AID PICK AND PLACE, 4MM DIAMETER MAX AVAILABLE.
- 7. CONNECTOR OUTLINE.
- GENERAL TOLERANCE ±0.20.
- 9. UL REFERENCE E90723.

PACKING DETAILS

SUGGESTED PCB LAYOUT







100

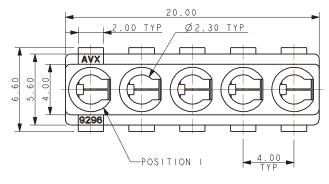
18-26 AWG: 00-9296


5 Position

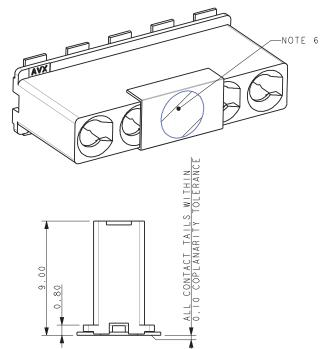


9296 TOP MOUNT POKE HOME CONNECTOR

5 WAY







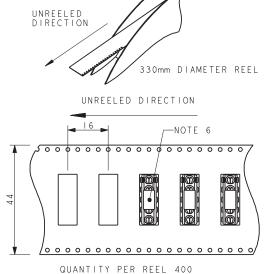


- 1. TOP MOUNT 5 WAY POKE HOME CONNECTOR. FOR FURTHER DETAILS REFER TO PRODUCT SPECIFICATION 201-01-151 AND APPLICATION NOTES 201-01-152.
- SUITABLE FOR WIRES 18AWG TO 26AWG. MAXIMUM INSULATION 2.20MM DIAMETER.
- 3. INSULATOR: NYLON 46, GLASS FILLED, UL94 V-0. COLOR REFER TO PAGE 92.
- CONTACT: TIN PLATE COPPER ALLOY.
- 5. PACKING IN TAPE AND REEL. QTY PER REEL 400, 330MM REEL.
- CAPTON TAPE TO AID PICK AND PLACE, 4MM DIAMETER MAX AVAILABLE.
- 7. CONNECTOR OUTLINE.
- GENERAL TOLERANCE ±0.20. 8.
- 9. UL REFERENCE E90723.

SUGGESTED PCB LAYOUT

2.40 TYP 7.00 30

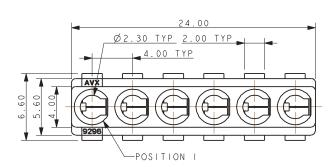
PACKING DETAILS

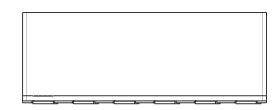


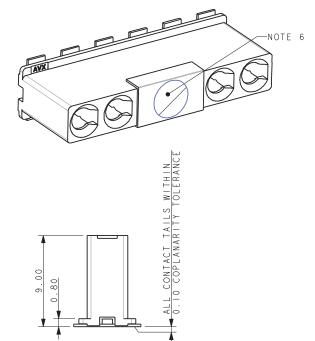
6 Position

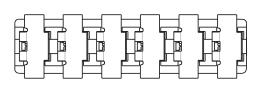


9296 TOP MOUNT POKE HOME CONNECTOR 6 WAY





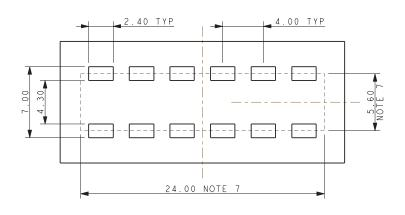




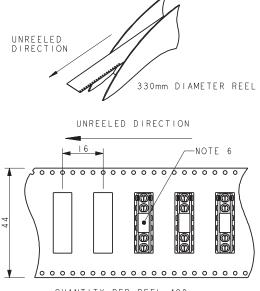
NOTES:

- 1. TOP MOUNT 6 WAY POKE HOME CONNECTOR. FOR FURTHER DETAILS REFER TO PRODUCT SPECIFICATION 201-01-151 AND APPLICATION NOTES 201-01-152.
- 2. SUITABLE FOR WIRES 18AWG TO 26AWG, MAXIMUM INSULATION 2.20MM DIAMETER.
- 3. INSULATOR: NYLON 46, GLASS FILLED, UL94 V-0. COLOR REFER TO PAGE 92.
- 4. CONTACT: TIN PLATE COPPER ALLOY.
- 5. PACKING IN TAPE AND REEL. QTY PER REEL 400, 330MM REEL.
- 6. CAPTON TAPE TO AID PICK AND PLACE, 4MM DIAMETER MAX AVAILABLE.
- 7. CONNECTOR OUTLINE.
- 8. GENERAL TOLERANCE ±0.20.
- 9. UL REFERENCE E90723.

SUGGESTED PCB LAYOUT



PACKING DETAILS



QUANTITY PER REEL 400

18-26 AWG: 00-9296

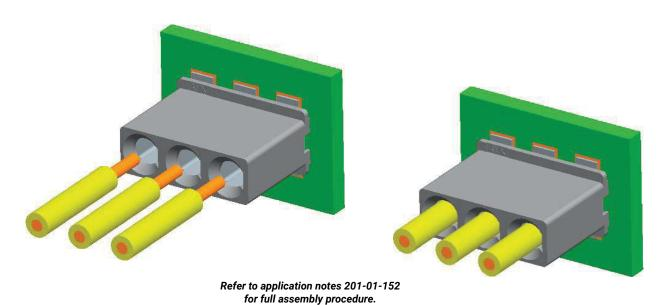
Connector Assembly / Contact Opening Tool



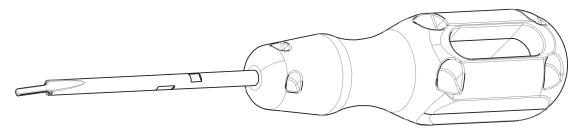
9296 TOP MOUNT POKE HOME CONNECTOR **ASSEMBLY**



WIRE STRIP LENGTH



9296 TOP MOUNT POKE HOME CONNECTOR **WIRE EXTRACTION TOOL**



06-9296-7003-01-000

Refer to application notes 201-01-152 for full wire extraction procedure.