CAPPED IDC 26-28 AWG: 9175-700

General Information





The market and applications for simple and reliable discrete Wire-to-Board connectors continue to evolve. KYOCERA AVX first introduced the 9175 series of surface mountable Insulation Displacement Connectors (IDC) in 2006. Developed for harsh industrial and automotive applications, these connectors have been used in hundreds of applications from today's "Smart Meter" all the way down to a simple sensor termination to a PCB. Size and performance has been one of the key factors for selecting this connector in terminating 26-28AWG wires to a PCB.

The next generation of IDC connector moves beyond all of the technical and performance attributes to address the "User Friendliness" of the product. By changing the insulator from acting as a connector body and make it more like a contact carrier, the insulator becomes the wire location and insertion aid without any special tools. The wire is just inserted into the cap (no stripping required) and then pressed down to provide a secure "Gas Tight" termination. This configuration simplifies and cost reduces the entire wire termination process for connecting discrete wires to a PCB.

APPLICATIONS

- Connecting discrete wire components to a PCB
- Bringing power and signals onto a PCB
- Daisy chaining PCB's together to create a continuous
- Reference Product Specification 201-01-140

FEATURES AND BENEFITS

- IDC contact provides a gas-tight connection to the PCB for long term reliability
- Plastic cap retains the contacts in position prior to automatic placement, then acts as the assembly tool to terminate the wires; no special tooling.
- Tested to automotive levels on shock, vibration and temperature cycling for reliability
- Identical contact and footprint pattern to the existing 9175 for full backward compatibility and functionality
- The IDC contact reduces the total applied cost versus solder or crimp
- Connectors are available in two configurations for maximum flexibility; End and Through Wire

ELECTRICAL

Current Rating: 1 Amps / Contact

Voltage Rating: 150 VAC

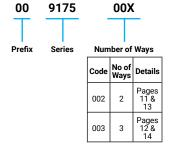
ENVIRONMENTAL

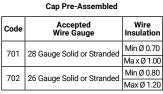
· Operating Temperature: -40°C to +125°C

MECHANICAL

- · Insulator Material: Nylon UL94VO
- Contact Material: Phosphor Bronze
- Plating: Tin over Nickel

HOW TO ORDER

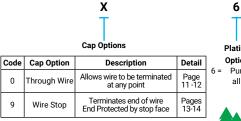




70X

Wire Gauge Size







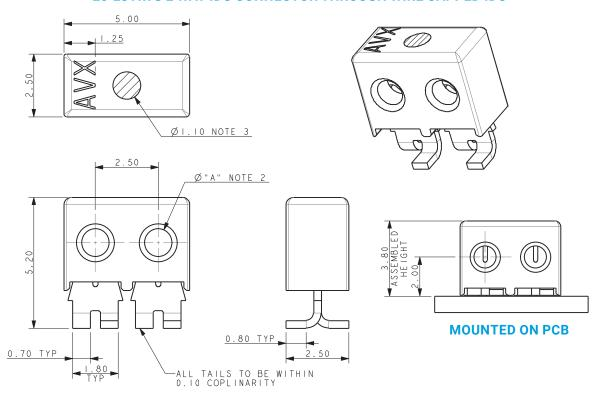


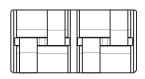
Certification: UL File #E90723

090721



26-28 AWG 2 WAY IDC CONNECTOR THROUGH WIRE CAPPED IDC

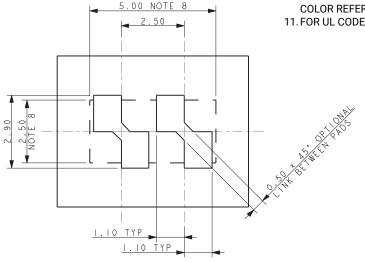





Code	Wire Gauge	Diameter A
701	28AWG	1.10
702	26AWG	1.30

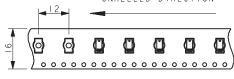
NOTES:

- 1. 2 WAY CONNECTOR FOR IDC WIRE TO BOARD CONNECTION. PRE-ASSEMBLED THROUGH WIRE CAP.
- 2. CONTACT/CAP TO MATCH 26AWG AND 28AWG WIRES. SOLID OR STRANDED CONDUCTOR. MAXIMUM INSULATOR 1.00 MM DIAMETER.
- 3. FLAT FACE ON TOP OF CAP TO AID PICK AND PLACE ASSEMBLY.
- 4. FOR FULL PRODUCT SPECIFICATION ON STANDARD CONNECTORS REFER TO ELCO SPEC 201-01-139. UL COMPONENTS REFER TO ELCO SPEC 201-01-139UL.
- 5. ASSEMBLY PROCEDURE, REFER TO APPLICATION NOTES 201-01-140.
- 6. GENERAL TOLERANCE ±0.20 UNLESS STATED.
- 7. PACKED IN TAPE AND REEL, QUANTITY PER REEL 1000.
- 8. CONNECTOR OUTLINE.
- 9. CONTACT MATERIAL: TIN PLATED COPPER ALLOY.
- 10. INSULATOR MATERIAL: HIGH TEMPERATURE NYLON, GLASS FILLED, UL94 V-0. COLOR REFER TO PAGE 10.
- 11. FOR UL CODES UL REFERENCE E90723 (US AND CANADA).





PACKING DETAILS



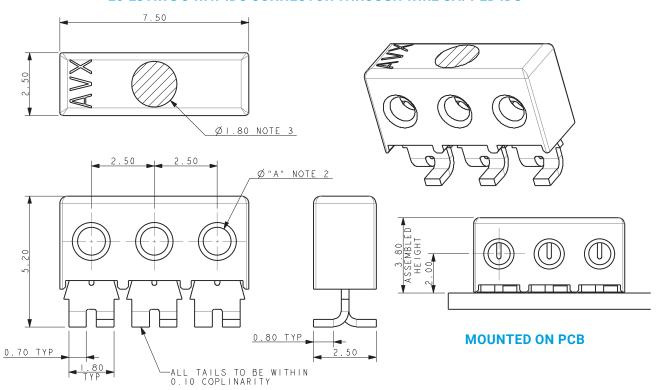
QUANTITY PER REEL 1000

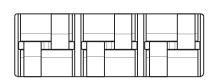
SUGGEST PCB LAYOUT

☑ KU□CER∃ | The Important Information/Disclaimer is incorporated in the catalog where these specifications came from or available online at www.avx.com/disclaimer/ by reference and should be reviewed in full before placing any order.



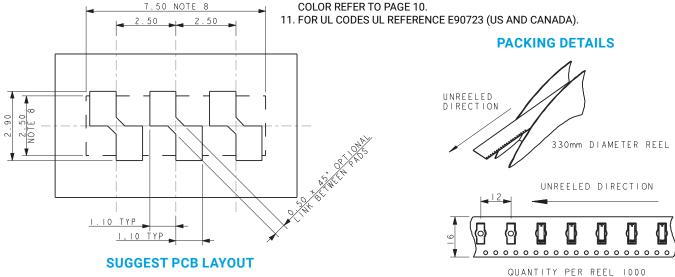
26-28 AWG 3 WAY IDC CONNECTOR THROUGH WIRE CAPPED IDC





Code	Wire	Diameter
	Gauge	Α
701	28AWG	1.10
702	26AWG	1.30

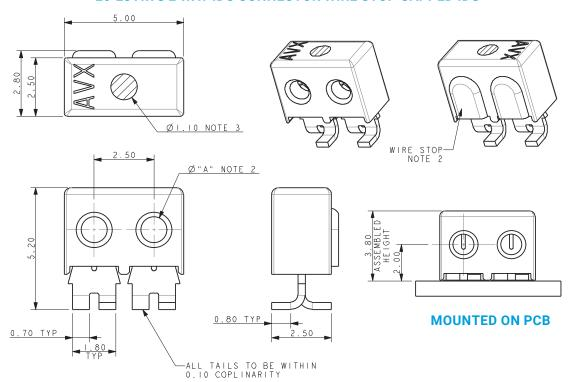
- 1. WAY CONNECTOR FOR IDC WIRE TO BOARD CONNECTION. PRE-ASSEMBLED THROUGH WIRE CAP.
- 2. CONTACT/CAP TO MATCH 26AWG AND 28AWG WIRES. SOLID OR STRANDED CONDUCTOR. MAXIMUM INSULATOR 1.00 MM DIAMETER.
- 3. FLAT FACE ON TOP OF CAP TO AID PICK AND PLACE ASSEMBLY.
- 4. FOR FULL PRODUCT SPECIFICATION ON STANDARD CONNECTORS REFER TO ELCO SPEC 201-01-139. UL COMPONENTS REFER TO ELCO SPEC 201-01-139UL.
- 5. ASSEMBLY PROCEDURE, REFER TO APPLICATION NOTES 201-01-140.
- 6. GENERAL TOLERANCE ±0.20 UNLESS STATED.
- 7. PACKED IN TAPE AND REEL, QUANTITY PER REEL 1000.
- 8. CONNECTOR OUTLINE.
- 9. CONTACT MATERIAL: TIN PLATED COPPER ALLOY.
- 10. INSULATOR MATERIAL: HIGH TEMPERATURE NYLON, GLASS FILLED, UL94 V-0. COLOR REFER TO PAGE 10.

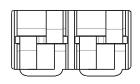


KUDERa | The Important Information/Disclaimer is incorporated in the catalog where these specifications came from or available online at www.avx.com/disclaimer/ by reference and should be reviewed in full before placing any order.



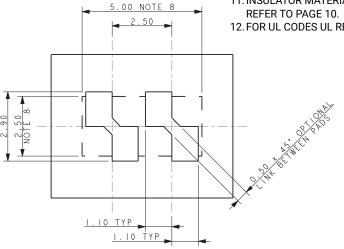
26-28 AWG 2 WAY IDC CONNECTOR WIRE STOP CAPPED IDC





Code	Wire Gauge	Diameter A
701	28AWG	1.10
702	26AWG	1.30

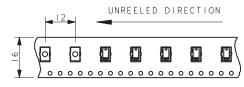
- 1. 2 WAY CONNECTOR FOR IDC WIRE TO BOARD CONNECTION. PRE-ASSEMBLED WIRE STOP CAP.
- 2. WIRE STOP CAP PROTECTS END OF WIRE.
- 3. CONTACT/CAP TO MATCH 26AWG AND 28AWG WIRES. SOLID OR STRANDED CONDUCTOR. MAXIMUM INSULATOR 1.00 MM DIAMETER.
- 4. FLAT FACE ON TOP OF CAP TO AID PICK AND PLACE ASSEMBLY.
- 5. FOR FULL PRODUCT SPECIFICATION ON STANDARD CONNECTORS REFER TO ELCO SPEC 201-01-139. UL COMPONENTS REFER TO ELCO SPEC 201-01-139UL.
- 6. ASSEMBLY PROCEDURE, REFER TO APPLICATION NOTES 201-01-140.
- 7. GENERAL TOLERANCE ±0.20 UNLESS STATED.
- 8. PACKED IN TAPE AND REEL, QUANTITY PER REEL 1000.
- 9. CONNECTOR OUTLINE.
- 10. CONTACT MATERIAL: TIN PLATED COPPER ALLOY.
- 11. INSULATOR MATERIAL: HIGH TEMPERATURE NYLON, GLASS FILLED, UL94 V-0. COLOR REFER TO PAGE 10.
- 12. FOR UL CODES UL REFERENCE E90723 (US AND CANADA).



SUGGEST PCB LAYOUT

UNREELED DIRECTION 330mm DIAMETER REEL

PACKING DETAILS



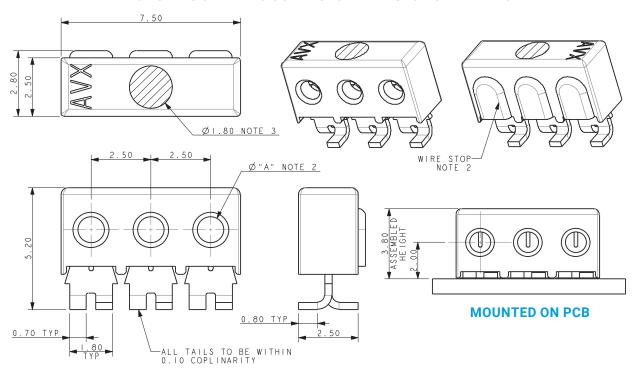
QUANTITY PER REEL 1000

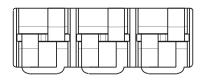


☑ KU□CER∃ | The Important Information/Disclaimer is incorporated in the catalog where these specifications came from or available online at www.avx.com/disclaimer/ by reference and should be reviewed in full before placing any order.



26-28 AWG 3 WAY IDC CONNECTOR WIRE STOP CAPPED IDC

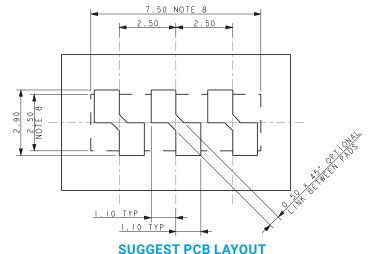




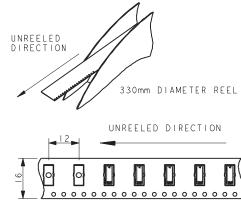
Code	Wire	Diameter
	Gauge	Α
701	28AWG	1.10
702	26AWG	1.30

NOTES:

- 1. 3 WAY CONNECTOR FOR IDC WIRE TO BOARD CONNECTION. PRE-ASSEMBLED WIRE STOP CAP.
- WIRE STOP CAP PROTECTS END OF WIRE.
- CONTACT/CAP TO MATCH 26AWG AND 28AWG WIRES. SOLID OR STRANDED CONDUCTOR. MAXIMUM INSULATOR 1.00 MM DIAMETER.
- FLAT FACE ON TOP OF CAP TO AID PICK AND PLACE ASSEMBLY.
- 5. FOR FULL PRODUCT SPECIFICATION ON STANDARD CONNECTORS REFER TO ELCO SPEC 201-01-139. UL COMPONENTS REFER TO ELCO SPEC 201-01-139UL.
- 6. ASSEMBLY PROCEDURE, REFER TO APPLICATION NOTES 201-01-140.
- 7. GENERAL TOLERANCE ±0.20 UNLESS STATED.
- 8. PACKED IN TAPE AND REEL, QUANTITY PER REEL 1000.
- 9. CONNECTOR OUTLINE.
- 10. CONTACT MATERIAL: TIN PLATED COPPER ALLOY.
- 11. INSULATOR MATERIAL: HIGH TEMPERATURE NYLON, GLASS FILLED, UL94 V-0. COLOR REFER TO PAGE 10.
- 12. FOR UL CODES UL REFERENCE E90723 (US AND CANADA).



PACKING DETAILS





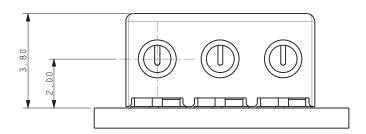
QUANTITY PER REEL 1000

12


Assembly - Through Wire and Wire Stop



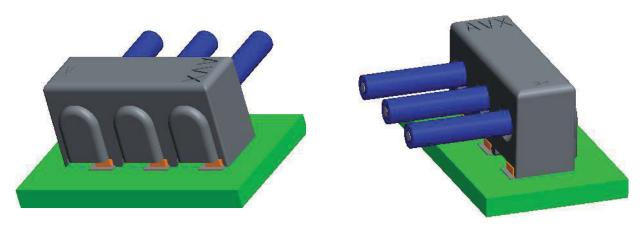
26-28 AWG ASSEMBLED CAPPED IDC CONNECTORS



MOUNTED ON PCB



TYPICAL THROUGH WIRE ASSEMBLY



TYPICAL WIRE STOP ASSEMBLY